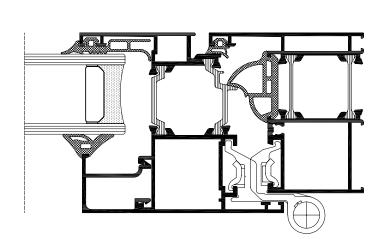
# E45 OPENING WINDOW & DOOR SYSTEM





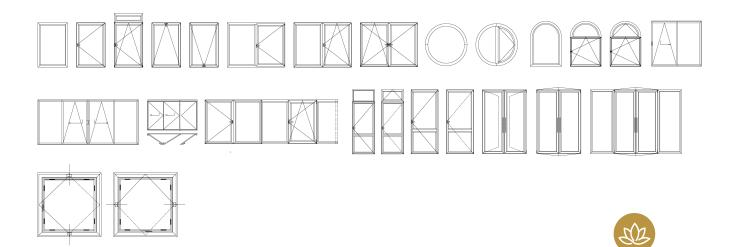
PERFORMANCES	WINDOW	DOOR
Air permeability:	up to <b>Class 4</b>	up to <b>Class 4</b>
Watertightness:	up to <b>Class E1950</b>	up to <b>Class 5A</b>
Resistance to wind load:	up to Classes AE2500 / C5	up to <b>Class C4</b>
Thermal transmittance (Uf):	from <b>1.9 W/(m²K)</b>	from <b>2.1 W/(m²K)</b>
Acoustic performance:	up to <b>50 dB</b>	
Burglar resistance:	up to <b>Class WK2</b>	up to <b>Class WK2</b> (one leaf)

### **TYPOLOGIES**

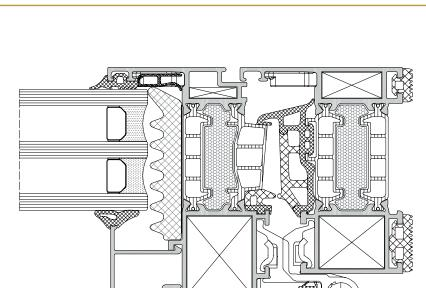
- Turn, tilt & turn, tilt, projecting, folding, pivoting, fixed, parallel sliding
- Inwards & outwards opening

- Single & double leaf
- Rectangular, variable angle & bended

PANORAMA MAGNOLIA



# E75 OPENING WINDOW SYSTEM



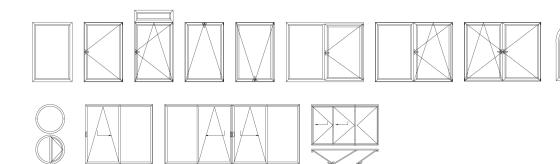


### **PERFORMANCES**

Air permeability:	up to <b>Class 4</b>
Watertightness:	up to <b>Class E1500</b>
Resistance to wind load:	up to <b>Class C5</b>
Thermal transmittance (Uf):	from <b>1.2 W/(m²K)</b>
Acoustic performance:	up to <b>46 dB</b>
Burglar resistance:	up to <b>Class RC2</b>

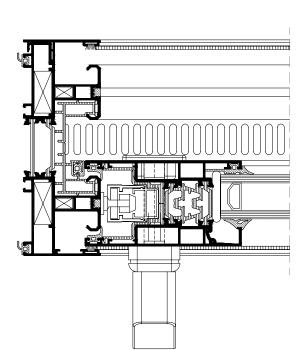
# **TYPOLOGIES**

- Turn, tilt & turn, tilt, projecting, folding, fixed, parallel sliding, doorheight window
- Single & double leaf
- Rectangular, variable angle & bended





# E50 SLIDING SYSTEM





## **PERFORMANCES**

Air permeability:	up to <b>Class 4</b>
Watertightness:	up to <b>Class E1200</b>
Resistance to wind load:	up to <b>Class C3</b>
Thermal transmittance (Uf):	from <b>2.0 W/(m²K)</b>
Acoustic performance:	up to <b>41 dB</b>

## **TYPOLOGIES**

- Single, double, triple & quadruple sliding
- Opposed & pocket sliding
- Sliding & fixed

- Hotel type
- Fly screen & sliding shutter incorporated solution





